



The new Corolla builds on Toyota's rich legacy of innovation and technical excellence to deliver a driving experience of unrivaled fun and efficiency. Its fifth generation Hybrid Electric powertrain is quieter, more compact and more responsive than ever, with low emissions and strong torque for effortless acceleration.

Intuitive to use, with Normal, Eco and Power drive modes, it blends the tireless performance of a petrol engine with clean and powerful electric drive. Self charging for outstanding convenience, the Hybrid Electric Corolla also offers a full electric mode for relaxing, low-emission driving whenever you choose.

Scan the QR code to learn more about the Corolla Touring Sports.





ALL IMAGES CONTAINED IN THIS DOCUMENT ARE FOR ILLUSTRATIVE PURPOSES ONLY. LOCAL SPECIFICATION MAY VARY.



LUNA





SAFETY

Toyota Safety Sense 3

- Acceleration Suppression at low speed
- Adjustable Speed Limiter (ASL)
- Anti-jam protection on power windows
- Anti-lock Braking System (ABS) with Electronic brake force Distribution (EBD)
- Driver Attention Alert
- eCall emergency call system
- Emergency Brake-light Signal (EBS)
- Emergency Steering Assist on Pre-Collision system (day)
- Front passenger airbag on/off-switch
- Front seat belt reminder
- Front-to-front Oncoming Car & Motorbike detection (day) on Pre-Collision system
- Hill-start Assist Control (HAC)
- Intelligent Adaptive Cruise Control (iACC)
- Immobiliser
- Key reminder warning
- Lane Departure Alert with Steering Control
- Lane Trace Assist
- Power door lock
- Pre-Collision System with Pedestrian & daytime Cyclist and Motorbike detection
- Rear seatbelt reminder
- Rear-view camera
- Road Sign Assist (RSA)
- Speed limiter
- Supplemental Restraint System (SRS) airbags - 7 airbags
- Tyre Pressure Warning System (TPWS)
- Vehicle Stability Control (VSC)

AUDIO & NAV

- 10.5" Touch Multimedia Display with wireless Apple CarPlay* & wireless Android Auto™
- 6 speakers
- Front USB device charger
- Digital Audio Broadcast (DAB)
- Bluetooth® hands-free system
- Smart voice assist "Hey Toyota"
- Voice recognition
- Toyota Smart Connect

CONVENIENCE

- Dual-zone automatic air conditioning
- One touch auto up & down function on all power windows
- Power adjustable, heated door mirrors
- Push-button start
- Rear passenger air vents

WHEELS

- 16" alloy wheels (5-double-spoke)
- Tyre repair kit

INTERIOR & INSTRUMENTATION

- Driver & front passenger fabric floor mats
- 12.3" screen for information display
- 3-spoke synthetic leather steering wheel
- Adaptive Cruise Control switch on steering wheel
- Adjustable Speed Limiter switch on steering wheel
- · Air conditioning ECO mode switch
- Audio switches on steering wheel
- 12V power outlet: front & boot
- Electronic parking brake
- Front cup holders
- Information display switches on steering wheel
- Lane Departure Alert switch on steering wheel
- Manual day/night rear-view mirror
- Manual tilting steering wheel
- Manual telescopic steering column
- Mirror on driver sun visor
- Rear-view camera display in audio screen
- Synthetic leather gear shift knob
- Voice recognition switch on steering wheel

MyToyota

- Remote door lock
- Remote air conditioning system
- MyToyota Connected Services

TECHNICAL SPECS

- HP 140
- CO2 Combined (WLTP) 101 g/km

*Apple CarPlay is a trademark of Apple Inc.

- Fuel Consumption Combined (WLTP) 4.5 l/100km
- Annual Road Tax €180
- Braked Towing Capacity 750

SEATS

- Black armrest on centre console box
- ISOFIX seat fixing
- Dark grey fabric upholstery
- Manually height-adjustable driver and front passenger seat
- Manually sliding driver and front passenger seat
- Rear armrest

EXTERIOR & VISIBILITY

- Automatic High Beam
- Black door mirrors
- Black lower front grille
- Black roof rails
- Black surround on lower front grille
- Body-coloured door handles
- Body-coloured shark-fin antenna
- Daytime running lights (LED)
- Dusk sensor
- Front fog lamps (LED)
- Monotone exterior





SOL

Adds to Luna







CONVENIENCE

- Nanoe-X® air purifier
- Boot door release with handle
- Digital key
- Illuminated Entry system
- Smart Entry & Start System
- Automatically retractable door mirrors

WHEELS

• 17" silver alloy wheels (5-spoke)

INTERIOR & INSTRUMENTATION

- Wireless charger
- Illuminated entry system on open tray, front cup holders, front & rear doors.
- Electrochromatic rear-view mirror
- Boot lamp (LED)

SEATS

- Heated driver & front passenger seats
- Power-adjustable lumbar support on driver seat
- Recycled Fabric Samara & Dinamica Upholstery

TECHNICAL SPECS

- HP 140
- CO2 Combined (WLTP) 106 g/km
- Fuel Consumption Combined (WLTP) 4.7 l/100km
- Annual Road Tax €180
- Braked Towing Capacity 750 kg

EXTERIOR & VISIBILITY

- Aluminium roof rails
- Bi-beam LED headlamps
- Chrome window frame
- Piano black centre pillar design
- Rain sensor
- Rear bumper with chrome plated inserts
- Rear privacy glass

SAFETY

• Front and rear parking sensors with automatic braking









GR SPORT

Adds to Sol





INTERIOR & INSTRUMENTATION

- GR SPORT door scuff plates
- GR SPORT driver, front and rear passenger floor mats
- Red stitching on gear shift console and steering wheel
- 3-spoke partially perforated synthetic leather steering wheel

EXTERIOR & VISIBILITY

- Black rear spoiler
- Black roof rails
- Black shark-fin antenna
- Body-coloured rocker panel with piano black insert
- Dark chrome lower front grille
- Full bi-tone exterior look
- GR SPORT badge on boot door
- Piano black door mirrors
- Satin silver front spoiler

CONVENIENCE

• GR SPORT push-button start

TECHNICAL SPECS

- HP 140
- CO2 Combined (WLTP) 107 g/km
- Fuel Consumption Combined (WLTP) 4.7 l/km
- Annual Road Tax €180
- Braked Towing Capacity 750 kg

SEATS

- Front sport seats
- Grey fabric with black leather-like bolsters & satin chrome ornament

WHEELS

• 18" black machined-face alloy wheels (10-spoke)











EXTERIOR COLOURS

MONOTONE (LUNA & SOL)



Pure White (040) *

Ash Grey (1G3) **

Night Sky Black (209) **

Juniper Blue (8Y8) **



Precious Silver (1J6) ***

Pearl Ice White (089) ***

Pearl Red (3U5) ***

Dynamic Grey (1K6) **

BI-TONE (GR SPORT ONLY)



Ash Grey Bi-tone (2MB) ** Dynamic Grey Bi-tone (2RZ) **

Super Green Bi-tone (M28) ** Metal Oxide Bi-tone (M42) **



Precious Silver Bi-tone (2RD) *** Pearl Ice White Bi-tone (2PU) *** Pearl Red Bi-tone (2SZ) ***

Solid* Metallic** Pearlescent***



INTERIOR TRIMS

Black fabric with grey stitching is now available with a unified black instrument panel that delivers a fresh image.





Dark Grey fabric (FB21) (Luna)



Recycled Fabric Samara & Dinamica (EB21) (Sol)



Grey fabric with black leather-like bolsters & satin chrome ornament (FC21) (GR Sport)



KEY ACCESSORIES

COROLLA TOURING SPORTS CARE PACK



BOOT LINERTailored to fit the boot of your vehicle and provide protection against dirt and spills.



FRONT & REAR MUD GUARDS

Designed to minimise water, mud and stones spraying onto your car's body.



LOCK NUTS
Replacing one nut on each wheel with a Toyota hardened steel wheel lock will maximise security for your valuable alloys.

COROLLA TOURING SPORTS STYLE PACK



SIDE CHROME GARNISH
Contoured to integrate smoothly with the side of your car and create a powerful low profile appearance.



ALUMINIUM SCUFF PLATES

Genuine scuff impression of style while also serving a very practical purpose of plates for the door sills create an immediate protecting the sill paintwork.

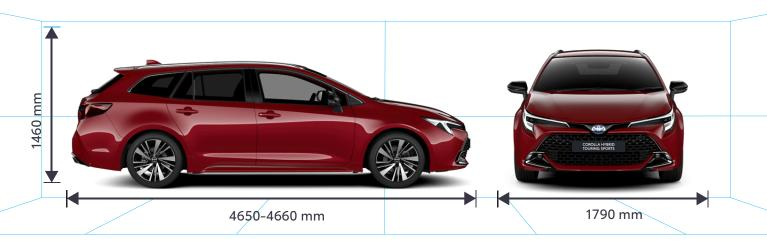


Scan the QR code for more information.



PERFORMANCE AND EFFICIENCY

Luna, Sol and GR Sport



PERFORMANCE	1.8 HEV
ENGINE (cc)	1798
ACCELERATION 0-100 km/h (s)	9.4
MAX SPEED (km/h)	180
MAX POWER (hp/kW)	140/70
MAX TORQUE (Nm)	142

ENVIRONMENTAL PERFORMANCE	1.8 HEV
CO2 (g/km)	101-107
FUEL (l/100km combined)	4.5-4.7
NITROGREN OXIDES (NOx)	3.50

DIMENSIONS	1.8 HEV
HEIGHT	1460
LENGTH	4650-4660
WIDTH	1790
WHEELBASE	2700
MAX BOOT CAPACITY SEATS UP	596L



DISCOVER HYBRID

Toyota has pioneered Hybrid technology for more than 25 years. Our Hybrid cars are enjoyed by millions of drivers on the road today. Toyota's latest fifth-generation Hybrids combine an electric motor and a petrol engine in one best-of-both-worlds powertrain, delivering impressive performance and driving range.

Why Hybrid?



Refuel as usual

Refuelling a Hybrid car is easy. Top up your Toyota Hybrid with petrol at a filling station, as you would a conventional car.



Responsive and efficient

Toyota Hybrids seamlessly combine petrol and electric power to optimise efficiency and deliver smooth, responsive power. They drive much like a conventional car but can cover up to 42% of your driving distance and 56% of your driving time in electric-only EV modes.



No Plugging In

Toyota Hybrids charge their batteries while braking and coasting. Together with their onboard combustion engine, this means you don't need to worry about electric range, and no need to plug in your car to charge.



Scan the QR Code to learn more about Toyota Hybrid!





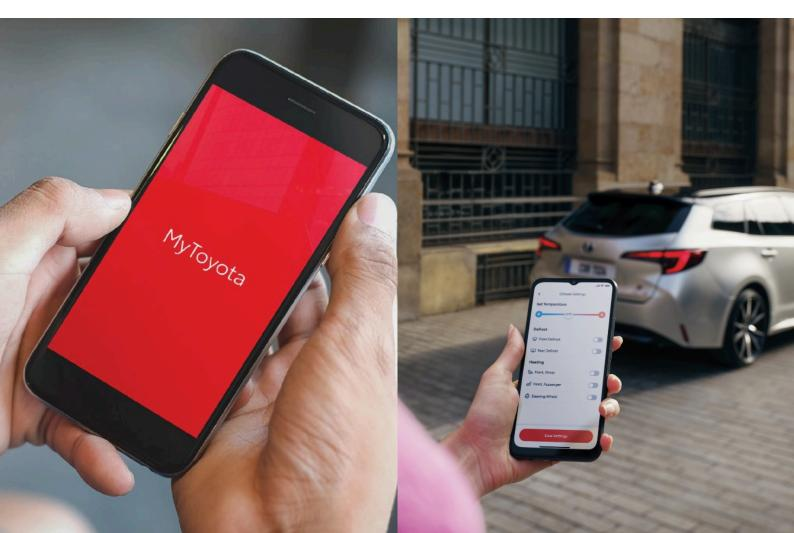
ALWAYS ON THE GO, ALWAYS CONNECTED

The intelligent cockpit keeps everything in sync between your vehicle and smartphone. The MyToyota App, designed to enhance the driving experience, opens up a world of connectivity.

Depending on the model, the MyToyota App provides a suite of services that enable you to heat and cool your car using your smartphone, receive real-time updates, view trip history, and access to coaching features aimed at optimizing your driving, performance, ensuring you get the most from your Toyota.

Scan the QR code to learn more about the MyToyota App!







TOYOTA SAFETY SENSE

Toyota Safety Sense features a set of five active technologies with the ultimate goal being to reduce traffic accidents as much as possible, helping to create a safer driving environment for everyone, while supporting you in your daily journey.



Pre-Collision System

Recognizes a potential head-on impact and a wide range of objects in the car's path, including pedestrians, cyclists and motorcycles.



Lane Departure Alert

The lane-centring function will alert the driver if the vehicle starts to deviate from it's lane.



Automatic High Beam



Designed to optimise visibility during night driving by automatically switching between high and low beam for oncoming vehicles and leading traffic



Road Sign Assist

Monitors the road signs ahead, displaying useful information such as the current speed limit.



Adaptive Cruise Control

Drivers can choose their cruising speed at a pre-set distance from the vehicle in front. If this distance falls, the system will reduce it's speed.

Scan the QR Code to learn more about Toyota Safety Sense!





MANUFACTURER'S WARRANTY

For peace of mind Toyota manufacturer's warranty ensures that every trip runs smoothly with:



Manufacturer Warranty

- 3yrs/100,000km Manufacturer's Warranty
- 5yrs/100,000km All Hybrid Components
- 12yrs/unlimited mileage Corrosion Perforation



Hybrid Warranty

- 5yrs/100,000km All Hybrid Components (Including Hybrid Battery)
- Up to 15yrs/unlimited mileage Hybrid Battery Extended Care once serviced with a Toyota Dealer



Roadside Assistance

3 years of roadside assistance with Toyota Eurocare in the case of:

Mechanical breakdown

Flat battery

Accident

Flat Tyre

No fuel

Key lost or locked in

Call Toyota Eurocare on 1800-741-700 or from abroad +353 1 6193640

For further warranty details or recovery services contact your local Toyota Dealer.






TOYOTA RELAX

Toyota Relax is a testament to the confidence we place in the quality of our vehicles. After your manufacturer's warranty finishes, you can still feel complete peace of mind, with a new 12 month or 15,000km Toyota Relax warranty if you service your vehicle with us. So you can rest assured that your car is in safe hands with expert technicians, who only use genuine parts. So your Toyota stays 100% Toyota.

If you choose to service with us, you are eligible for a new Toyota Relax warranty - up to 10 years vehicle age or 185,000km (whichever comes first) after the expiration of the manufacturer's warranty. See Toyota Website (www.toyota.ie/relax) for more details.







BUILT FOR A BETTER WORLD

To the best of our knowledge, all information in this product guide is correct at the time of going to print. Details of specifications and equipment provided in this product guide are subject to local conditions and requirements and may, therefore, vary from models available in your area. Please enquire with your local dealer for details on your local specifications and equipment. Vehicle body colours may differ slightly from the printed photographs in this Product Guide. Toyota Ireland reserves the right to alter any details of specifications and equipment without prior notice. © 2025 by Toyota Ireland. No part of this publication may in any way be reproduced without the prior written approval of Toyota Ireland.





